

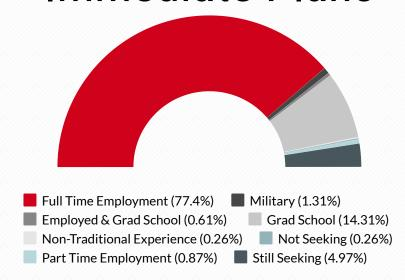
FIRST DESTINATION REPORT

Undergraduate Class of 2018

Executive Summary:

Data from sixty-three percent (62.9%) of the 2018 undergraduate degree recipients was collected from online surveys, faculty, employers, and other verifiable information sources in accordance with the National Association of College and Employers' First Destination Standards. (63% knowledge rate based upon data obtained for 1,146 out of 1,821 total graduates)

Immediate Plans



95%

SUCCESS RATE

95% of respondents from the undergraduate Class of 2018 survey (May, August, December graduates) reported success in achieving their post-graduate goals. 5.0% were still seeking full-time employment.

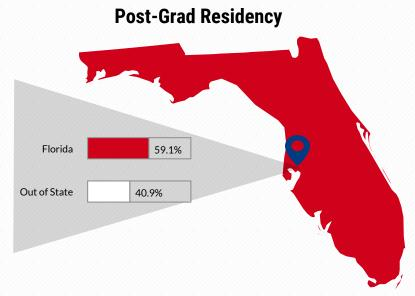
Class of 2018 Residency:

Graduates from the Class of 2018 live all across the US and internationally.

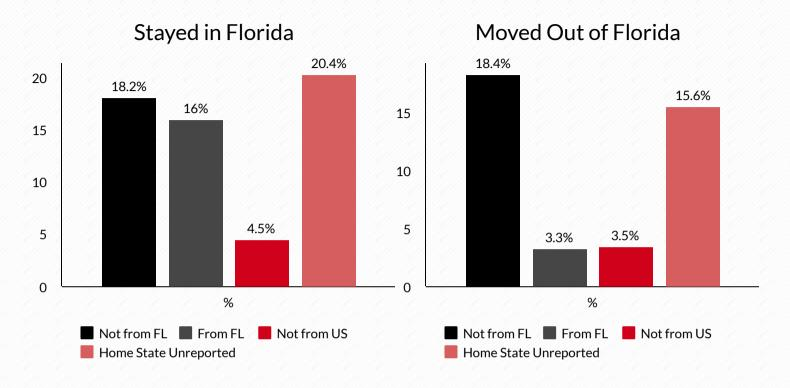
538 of the 1089 graduates responding to our survey reported where they planned to live after graduation.

Fifty-nine percent (59.1%) of the Class of 2018 graduates responding to our survey report Florida as their top destination after graduation - choosing to remain in Florida for either graduate school or employment opportunities.

Internationally, UT graduates are employed or attend graduate school in Europe, Africa, Asia, the Caribbean, the Middle East, Central and South America, Australia and Canada.



Of Those Students Who...



Office of Career Services: Services and Resources Utilized

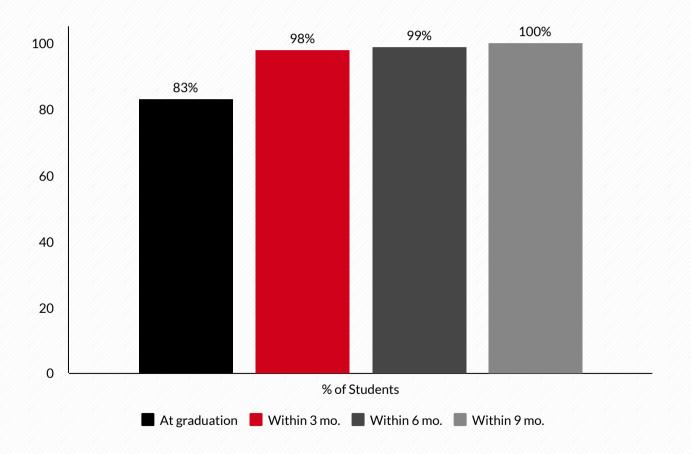
Of the 1089 graduates who responded to the First Destination Survey, 860 (75.0%) indicated that they had utilized the Office of Career Services. Of the 860 respondents:

- **79.5**% reported being employed full-time
- 14.4% reported plans to attend graduate school
- 0.6% reported being employed part-time
- 0.7% reported plans to work and attend graduate school

Timeframe of Employment:

Of the 745 graduates who reported being employed, 721 provided information on when they began employment.

Data collected from the undergraduate Class of 2018 indicated the following:



^{*3.3%} of respondents who reported being employed did not indicate their time of employment on the survey.

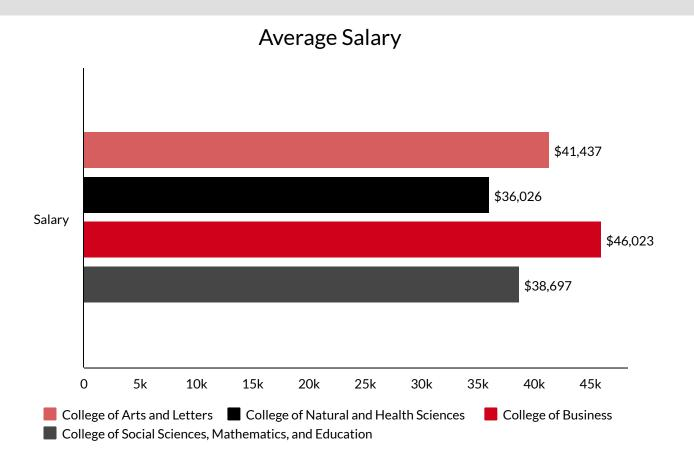
Class of 2018 Employers:

The career paths of the respondents are varied and span most industries. Below is a sample list of employers:

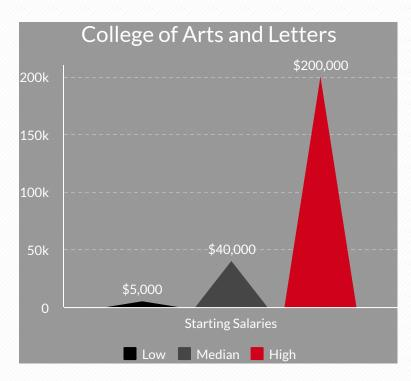


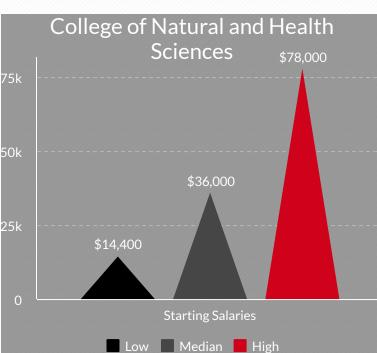
Salary Data Reported:

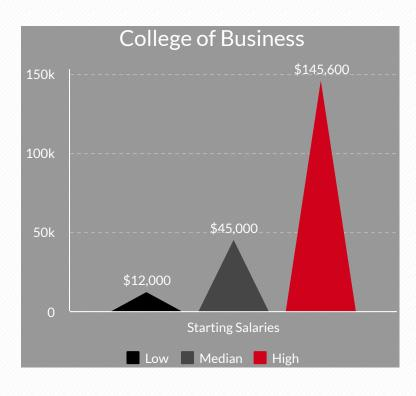
Respondents are not required to provide salary data. The salary statistics below are based upon 106 respondents who chose to disclose their annual salary for full-time employment. Salary information reflects self-reported base salary and does not include commissions, bonuses or other variable sources of income.

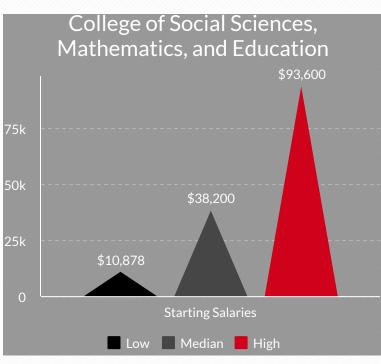


For purposes of calculating the mean, median, maximum and minimum salary information, the midpoint of the reported salary range is utilized for each respondent.



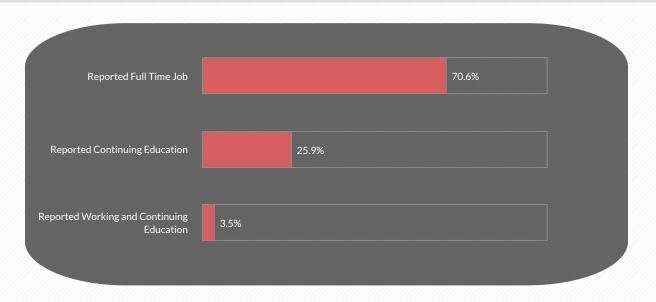






Internships:

Of the graduates who responded to the First Destination Survey, 143 indicated they completed an internship. Of those 143 respondents:



Graduate and Professional School Plans for the Class of 2018

Fifteen percent (15%) of the undergraduate Class of 2018 who responded to the survey participated in post-graduate studies after graduation. Respondents indicate participation in graduate and professional programs at over 60 higher education institutions across over 20 states, territories and foreign countries. The Class of 2018 are pursuing studies in a variety of academic areas including Arts & Sciences, Business, Education, Health Care, Instructional Design, Law, Medicine, Natural Sciences, Psychology, Social Work, Sports and Entertainment Management, and International Relations.

- Abilene Christian University
- AECC
- Alliant International University
- Arcadia University
- Boston University
- Clemson University
- Creighton UniversityDayton School of Law
- DePaul University
- EDHEC Business School
- Emory University
- Rollins School of Public Health
- Florida Agricultural & Mechanical University College of Law
- Florida State University
- Galen College of Nursing
- Gannon University
- Harvard University
- Hillsborough Community College
- Johns Hopkins University
- Louisiana State University
- Lynn University
- Massachusetts College of Pharmacy & Health Sciences
- Medical Sales College
- Medical University of South Carolina
- Miami University
- Midwestern University
- Missouri State University
- Montclair State University
- National University of Health Sciences
- Northeastern University
- Northeastern University
- Ohio University

- Old Dominion University
- Pace University
- Pace University

 Elisabeth Haub School of Law
- Penn State University
- Queens College
- Robert Morris University
- Roger Williams University
- Rutgers UniversitySaint Leo University
- Savannah College of Art and Design
- Seoul National University
- · Stetson University
- Temple University
- Texas A&M University School of Law
- The George Washington University
- The University of Tampa
- The University of Toledo College of Medicine and Life Sciences
- Thomas M. Cooley School of Law
- Tufts School of Dental Medicine
- University of Colorado Boulder
- University of Denver
- University of Florida
- University of South Florida
- Villanova University
- Washington University in Saint Louis
- Western Connecticut State University
- Western Michigan University Cooley Law School
- Wilmington University